

Residential/Commercial Gas

Tankless Water Heaters

Ultra Low-NOx Non-Condensing TANKLESS Water Heaters

Fully modulating, gas fired, tankless water heater with sealed combustion and power vented flue. Indoor and outdoor models available for residential and commercial applications. Supplies hot water to domestic hot water systems and can be used with water storage tanks, recirculation systems, and/or combined domestic & heating applications.

FEATURES:

FIELD CONVERTIBLE FROM NATURAL GAS TO PROPANE

COMPLIES WITH SCAQMD RULE 1146.2 AND OTHER AIR QUALITY MANAGEMENT DISTRICTS WITH SIMILAR NOX EMISSION REQUIREMENTS OF 14 NG/J OR 20 PPM

MAXIMUM FLOW RATES UP TO 10.0 GPM

Copper HEAT EXCHANGER

 25x better heat transfer than stainless steel thus stabilizing outgoing water temperature quicker and reducing pressure drop across the heat exchanger

INDOOR AND OUTDOOR MODELS AVAILABLE

OUTDOOR MODELS INCLUDE REMOTE CONTROL AS A STANDARD FEATURE

INDOOR MODELS INCLUDE A BUILT-IN TEMPERATURE CONTROLLER AND A FACTORY-INSTALLED POWER CORD AS STANDARD FEATURES

TK-510U-I AND TK-510U-E CAN BE USED IN BOTH RESIDENTIAL AND COMMERCIAL APPLICATIONS

- Easy-Link up to 4 units (no additional parts or accessories needed)
- Multi-link up to 20 units

COMPLIES WITH LEAD FREE STANDARDS

SAFETY FEATURES:

- Built-in Freeze Protection
- Manual Reset Hi Limit (Up to 194°F)
- Overheat Cutoff Fuse
- Inlet and Outlet Thermistors for Constant Temperature Monitoring
- Air Fuel Ratio Rod
- Flame Sensor

VENTING AND COMBUSTION

- 4" Category III Stainless Steel
- 3" Combustion Air Intake
- 60' Max Length, 6 Elbows max (90° elbows = 5' equivalent length)
- Power Vent or Power Direct Vent
- Vertical or Horizontal Installation
- Electronic Ignition No Pilot Light

OPTIONAL ACCESSORIES

- · Complete Line of Stainless Steel Venting
- Recess Box (outdoor models)
- Pipe Cover
- Isolation Valve Kit
- Backflow Preventer
- Concentric Termination Kits

WARRANTY

- 15-year limited warranty on heat exchanger in residential applications
- 5-year limited warranty on heat exchanger in commercial applications
- 5-year limited warranty on all parts

INDOOR MODELS

TK-110U-I, TK-310U-I, TK-510U-I



OUTDOOR MODELS

TK-110U-E, TK-310U-E, TK-510U-E













ANSI 721 10 3



MODEL NUMBER	TYPE*	GAS CONSUMPTION INPUT		INLET GAS PRESSURE**			AAAYIMI ODAA
		MINIMUM BTU/H	MAXIMUM BTU/H	MINIMUM IN. W.C.	MAXIMUM IN. W.C.	UEF	MAXIMUM GPM***
INDOOR MODELS							
TK-110U-I 200	Natural	15,000	140,000	4.0	10.5	0.81	6.6
TK-310U-I 200	Natural	15,000	190,000	4.0	10.5	0.81	8
TK-510U-I 200+	Natural	15,000	199,000	4.0	10.5	0.81	10
OUTDOOR MODELS							
TK-110U-E 200	Natural	15,000	140,000	4.0	10.5	0.81	6.6
TK-310U-E 200	Natural	15,000	190,000	4.0	10.5	0.81	8
TK-510U-E 200+	Natural	15,000	199,000	4.0	10.5	0.81	10

MODEL NUMBER	HOT/COLD	CAS CONNIECTION	DI	APPROX SHIPPING							
	CONNECTIONS	GAS CONNECTION	HEIGHT	WIDTH	DEPTH	WEIGHT (LBS)					
INDOOR MODELS											
TK-110U-I 200	3/4" NPT	3/4" NPT	20-1/2	13-3/4	10	39					
TK-310U-I 200	3/4" NPT	3/4" NPT	20-1/2	13-3/4	10	39					
TK-510U-I 200+	3/4" NPT	3/4" NPT	20-1/2	13-3/4	10	40					
OUTDOOR MODELS											
TK-110U-E 200	3/4" NPT	3/4" NPT	20-1/2	13-3/4	9-1/2	39					
TK-310U-E 200	3/4" NPT	3/4" NPT	20-1/2	13-3/4	9-1/2	39					
TK-510U-E 200+	3/4" NPT	3/4" NPT	20-1/2	13-3/4	9-1/2	40					

¹⁵⁻¹⁵⁰ PSI water pressure. 40 PSI or above recommended for maximum flow.

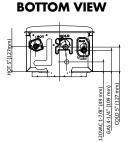
+Suitable for commercial application.
Indoor models are certified from sea level to 10,100 ft. elevation. Outdoor models are certified from sea level to 6,000 ft. elevation.

INDOOR MODEL DIMENSIONS

OUTDOOR MODEL DIMENSIONS

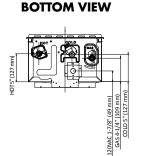
CLEARANCES: TOP 12", BOTTOM 12", FRONT 4", BACK 1", SIDES 3" CLEARANCES: TOP 36", BOTTOM 12", FRONT 24", BACK 1", SIDES 3"

FRONT VIEW SIDE VIEW FRONT VIEW SIDE VIEW 13-3/4" (350 mm) -3/8" (113mm) 10" (254 mm) 8" (203 mm) 1-3/4" (45 mm) 1-3/4" (45 mm) 1-3/4" (45 mm) 1-3/4" (45 mm) 3-5/8"(93 mm) -3/8" (36 mm) 2-1/4" (58 mm) 1-1/2" (545 mm) 20-1/2" (520 mm) 21-1/2" (545 mm) 0000 0000 120 VAC 1-5/8" (40 mm) 1<u>-7/8" (47 mm)</u> H<u>OT 4-5/8" (116 mm)</u> HOT 4-5/8" (116 mm) 120 VAC 1-5/8" (40 mm) COLD 1-5/8" (41 mm) GAS 5" (127 mm)





TOP VIEW





TOP VIEW

^{*}Field gas convertible from natural gas to propane. Conversion kit is included with the heater.

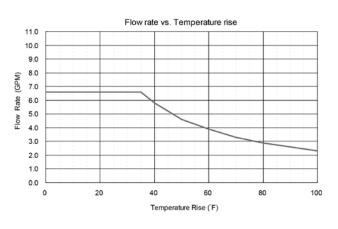
**For Propane, minimum inlet gas pressure is 8.0 in W.C. and maximum inlet gas pressure is 14.0 in W.C.

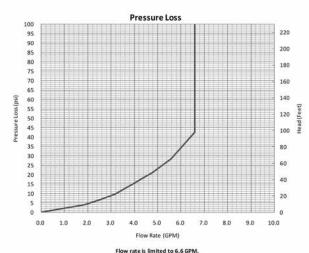
***Current numbers based on factory testing; 0.5 GPM required for activation; 0.4 GPM required for continuous fire after initial ignition.

Residential/Commercial Gas

Tankless Water Heaters

TK-110U MODELS

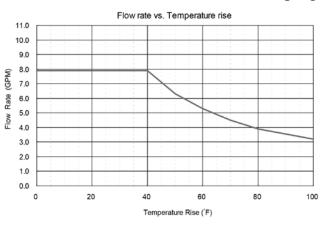


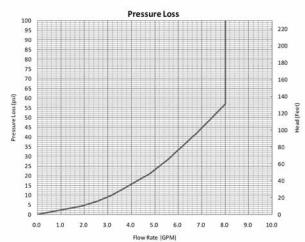


Maximum flow rate is limited to 6.6 GPM.

TK-310U MODELS



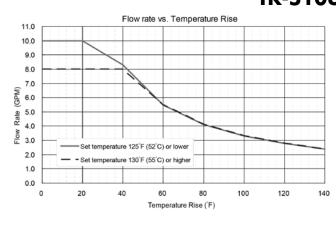


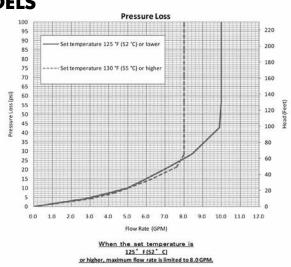


Flow rate is limited to 8.0 GPM.

TK-510U MODELS

Flow rate is limited to 8.0 GPM.





When the set temperature is 130 °F (55 °C) or higher, maximum flow rate is limited to 8.0 GPM.



Residential/Commercial Gas

Tankless Water Heaters

SUGGESTED SPECIFICATIONS FOR THE TK-510U-I or TK-510U-E

The fully modulating, on-demand, gas fired tankless water heater shall be Takagi Tankless Water Heater model TK-510U-I 200 or TK-510U-E 200, having a maximum input rating of 199,000 Btu/h and available in natural gas (NG). For use with propane (LP) gas, the heater shall be field converted using the factory supplied conversion kit. The conversion kit shall be supplied with the heater. The heater shall have ¾ in. male NPT water and gas connections. The inlet gas supply pressures shall be 4.0 in. WC (min.) up to 10.5 in. WC (max) for NG and 8.0 in. WC (min) up to 14 in. WC (max) for LP. The heater shall be supplied with an integrated controller or a temperature remote, 100209924, that can be installed up to 400 ft. from the heater using 20 gauge (minimum) control wire. The integrated controller or temperature remote shall provide diagnostic information, fault history, and heater set temperature. The heater shall operate using 120 V / 60 Hz power source. The indoor heater will incorporate a factory installed power cord.

The indoor heater shall be vented with 4" diameter Category III vent pipe with a length not to exceed 60 ft. (equivalent), terminating horizontally or vertically. The indoor heater can be direct vented using 3" diameter intake air pipe. The intake pipe may use material such as PVC (solid core), ABS, aluminum, or Category III pipe and cannot exceed 60 ft. (equivalent) length. The outdoor heater shall be constructed with an integral exhaust vent on the front of the heater.

The water heater shall use a commercial grade copper alloy, fin tube heat exchanger with quick release brass or bronze waterways. The heater shall be controlled by an onboard solid-state printed circuit board which uses the following factory installed components: thermistors to monitor inlet and outlet water temperature; a flow sensor to measure flow rate; a flame sensor to monitor combustion; an Air-Fuel Ratio Rod to measure and adjust operation in order to maintain optimal combustion efficiency. The heater also consists of inline fusing and surge absorbers for electrical surge protection, an electronic spark igniter, aluminized stainless steel burners, a hi-limit temperature switch, modulating gas valve, an overheat cutoff fuse, ceramic heating blocks to protect the heat exchanger and water piping. The indoor heater shall incorporate auto-fire system for additional freeze protection.

The heater can manifold to Easy-Link up to 4 heaters to provide additional capacity. The Easy-Link controls shall be built onto the onboard solid-state printed circuit board and does not require external controls. The linking control wire shall be supplied with the heater. A Multi-Unit controller, 100112691, can manifold 5-20 heaters. The Easy-Link and Multi-Unit Controller shall modulate the system for the most efficient performance. The Easy-Link and Multi-Unit Controller shall rotate the priority heater every 12 hours of operation time or 100 starts for balanced duty/cycle operation.

The heater shall be design certified by CSA according to ANSI Z21.10.3, approved for sale in the United States, meets the energy efficiency requirements of the U. S. Department of Energy and ASHRAE 90.1, complies with SCAQMD Rule 1146.2 and other air quality districts with similar requirements for low NOx emissions of 14 ng/J or 20 ppm, and shall be Certified by NSF to NSF/ANSI Standard 5.